
NEDGROUP INVESTMENTS MULTIFUNDS PLC BALANCED MULTIFUND CLASS C



SYNTHETIC RISK REWARD INDICATOR



Equity and property investments are volatile by nature and subject to potential capital loss. For credit and income instruments, while unlikely, capital loss may also occur due to an event like the default of an issuer

GENERAL INFORMATION

PERFORMANCE INDICATOR: 3 month LIBID + 1% to 3% over a minimum 3 years

APPROPRIATE TERM: Minimum 3 years

PEER GROUP: 50/50 average of the Morningstar Moderate Allocation USD and Morningstar Cautious Allocation USD

INVESTMENT MANAGER: Nedgroup Investments (IOM) Limited; licensed by the Isle of Man Financial Services

Authority.
An Isle of Man based fund manager providing investment management services to assets in excess of USD 5bn. Licensed by the Isle of Man Financial Services Authority.

FUND LEGAL STRUCTURE: Irish OEIC UCITS IV

INCEPTION DATE: 19 August 2011

MARKET VALUE: USD 265.1m

PRICES (as at 30 November 2021) USD CLASS C: USD 13.1913 GBP CLASS C: GBP 14.9588

MANAGEMENT FEE CLASS C: 0.50% p.a.

USD Class C: 1.26%

GBP Class C: 1.3%

MINIMUM INVESTMENT OF ASSIC

USD 1.500 / GBP 1.000

Daily

Subscriptions: Noon T-1 Redemptions: Noon T-1

Subscriptions: T+2 Redemptions: T+3

CLASS C USD: IEOOB9CBCV86 / B9CBCV8 CLASS C GBP: IEOOB83TLZ10 / B83TLZ1

MINIMUM DISCLOSURE DOCUMENT

Please note: Differences may exist due to rounding

FUND OBJECTIVE

Apr-2015

November 2021 Factsheet

Apr-2021

USD LIBID 3 Month + 1%

Apr-2020

- LISD PEER GROUP

The Balanced MultiFund aims to provide moderate levels of growth with moderate levels of risk and volatility over the medium to longer-term.

The Sub-Fund is actively managed and is not managed in reference to any benchmark. It is managed by reference to a performance target which is to outperform USD LIBID +1% to 3% over a minimum three years.

SUITABILITY & RISK AND REWARD

The Balanced MultiFund is suitable for clients with an investment time horizon of a minimum 3 years. Investing in the fund involves a risk to capital in order to achieve the desired return

To achieve the investment objective, the portfolio invests across a range of asset classes within a strategic and tactical asset allocation framework designed to maximise diversification benefits. An absolute and relative valuation-based approach underpins this framework, resulting in a multilayered process to facilitate disciplined decision-making and risk management.

Portfolio construction combines exposures to active fund managers, who are expected to outperform their defined benchmarks and passive investment vehicles which provide low cost access to markets. This blend of active and passive funds is used to create a competitively priced investment solution.

FUND PERFORMANCE \$1,400 \$1.350 \$1,300 \$1,250 \$1,200 18% \$1.150 14% 10% \$1,100 6% \$1,050 2% \$1,000 \$950 -6%

Apr-2019

Monthly Return NI MultiFunds Balanced USD Class C Class C USD monthly returns and cumulative growth of \$1,000

Apr-2016

DISCRETE YEAR PERFORMANCE % CHANGE NET OF FEES

Apr-2017

DISORETE TEACH OR WINDE ACCOUNT OF THE CO								
SINCE FUND INCEPTION (19 August 2011)	FUND USD	USD PEER GROUP	3 Month LIBID		FUND GBP	GBP PEER GROUP	3 Month LIBID	
	%	%	USD LIBID 3 month + 1%	USD LIBID 3 month + 3%	%	%	GBP LIBID 3 month + 1%	GBP LIBID 3 month + 3%
2020	3.3%	7.6%	1.5%	3.5%	1.0%	5.6%	1.2%	3.2%
2019	14.7%	11.8%	3.2%	5.2%	11.8%	8.9%	1.7%	3.7%
2018	-3.7%	-5.4%	3.3%	5.3%	-2.8%	-4.5%	1.6%	3.6%
2017	10.3%	9.5%	2.2%	4.2%	5.9%	5.3%	1.2%	3.2%
2016	3.9%	2.3%	1.6%	3.7%	10.0%	8.5%	1.4%	3.4%
2015	n/a	n/a	n/a	n/a	0.0%	-0.2%	1.5%	3.5%

Apr-2018

CLIMILI ATIVE AND ANNUALISED PERFORMANCE % CHANGE NET OF FEES

SINCE FUND INCEPTION (19 August 2011)	FUND USD	USD PEER GROUP	3 Month LIBID		FUND GBP	GBP PEER GROUP	3 Month LIBID	
	%	%	USD LIBID 3 month + 1%	USD LIBID 3 month + 3%	%	%	GBP LIBID 3 month + 1%	GBP LIBID 3 month + 3%
1 Month	-1.9%	-1.3%	0.1%	0.3%	-0.7%	-0.2%	0.1%	0.3%
6 Months	1.0%	-0.4%	0.5%	1.5%	3.3%	1.9%	0.5%	1.5%
1 Year	8.7%	5.3%	1.0%	3.0%	8.8%	5.2%	1.0%	3.0%
3 Years Ann	6.9%	6.6%	2.0%	4.0%	5.5%	5.2%	1.3%	3.3%
5 Years Ann	6.2%	5.3%	2.2%	4.3%	4.8%	4.0%	1.3%	3.3%
YTD	6.5%	3.1%	0.9%	2.8%	7.6%	3.9%	0.9%	2.7%
Since inception *	4.4%	3.6%	2.1%	4.1%	4.7%	3.6%	1.4%	3.4%
Lowest 1 yr return	-5.9%				-5.8%			
Highest 1yr return	19.6%				14.8%			

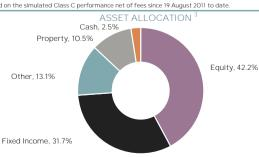
Class C performance net of fees as of 30 November 2021. * Since inception annualised

USD peer group is a 50/50 average of the Morningstar Moderate Allocation USD and Morningstar Cautious Allocation USD. The GBP is simulated performance based on the same competitor universe and returns are used as for the USD data, although a 65% hedge to sterling is applied net of fees, as per the fund's GBP share class. Past performance is not a guide to future returns.

RISK MEASURE 3

SINCE FUND INCEPTION	FUND USD	FUND GBP
Annualised volatility	7.4%	6.0%
Sharpe ratio (annualised)	0.46	0.72
Lowest monthly return	-9.2%	-8.9%
Maximum drawdown	-12.2%	-10.8%
Months to recover	-	=

Risk measures presented based on the simulated Class C performance net of fees since 19 August 2011 to date



¹⁾ The annualised total return is the average return earned by an investment each year over a given time period. Performance is calculated for the portfolio and individual investment performance may differ as a result of initial fees, the actual investment, the actual investment date, the date of any reinvestment and dividend withholding tax. Data source Nedgroup Investments (IOM) Limited.

2) The on-going fee is a measure of the actual expenses incurred in the management of the Classes of the Sub-Fund. The on-going fee is now in sexpressed as a percentage of the monthly average value of the portfolio calculated over a 12-month period as at the date shown. The current on-going fee cannot be used as an indication of future on-going fees. A higher on-going fee does not necessarily imply a poor return, nor does a low on-going fee imply a good return.

³⁾ Source: Underlying managers, Nedgroup Investments (IOM) Limited. Data point 30 November 2021

NEDGROUP INVESTMENTS MULTIFUNDS PLC BALANCED MULTIFUND



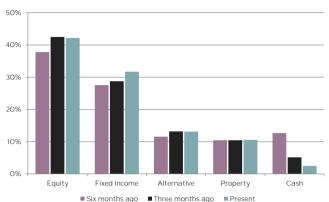
PORTFOLIO ANALYSIS

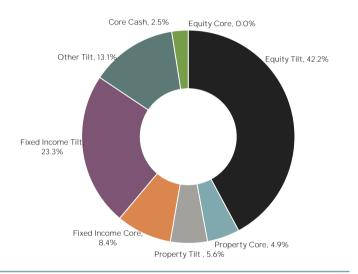
FULL PORTFOLIO HOLDINGS

Equity 42.2% Dodge & Cox Global Stock Fund 6.5% SPDR® S&P 400 US Mid Cap ETF Tilt 5.1% Nedgroup Global Equity Fund Tilt 5.1% iShares Core S&P 500 ETF USD Acc Tilt 4.4% TT Emerging Markets Equity Fund Tilt 4.3% iShares EURO STOXX Mid ETF EUR Dist Tilt 3.7% Morgan Stanley Global Brands Tilt 3.2% Fundsmith Equity Fund Tilt 3.1% iShares Edge MSCI Wld Val Fctr ETF \$Acc Tilt 2.4% iShares FTSE 100 ETF GBP Acc Tilt 1.5% iShares Core MSCI Japan IMI ETF USD Acc Tilt 1.5% iShares FTSE 250 ETF GBP Dist Tilt 1.4% 10.5% Property Nedgroup Global Property Fund 4.9% Core Target Healthcare REIT Tilt 2.4% BMO Commercial Property Trust Tilt 2.0% Impact Healthcare REIT Tilt Fixed Income 31.7% Muzinich Short Duration High Yield Tilt 6.1% AXA US Short Duration High Yield Tilt 6.0% Vanguard US Government Bond Index Fund Core 5.9% PIMCO Low Duration Global IG Credit Tilt 6.0% iShares \$ Treasury Bond 1-3YR UCITS ETF Tilt 2.6% Lord Abbett Short Duration Income Fund Tilt 2.5% PIMCO Global IG Credit Core 2.5% Alternative 13.1% ATLAS Global Infrastructure Tilt 2.1% Greencoat UK Wind Tilt 1.8% 3i Infrastructure Plc Tilt 1.6% Tilt GCP Asset Backed Income Fund 14% The Renewables Infrastructure Group Tilt 1.4% Hipanosis Sonas Ordinary Shares Tilt 1.2% John Laing Environmental Assets Group Tilt 1.0% Greencoat Renewables Tilt 0.8% Oakley Capital Investments Tilt 0.5% Round Hill Music Royalty Fund Tilt 0.5% Princess Private Equity Tilt 0.4% KKV Secured Loan Fund C Shares Tilt 0.4% Cash 2.5% BlackRock Institutional USD Liquidity Fund / 1.0% Cash 1.5%

November 2021







EQUITY COMPONENT 4

Total

TOP TEN UNDERLYING HOLDINGS	
Microsoft	2.8%
Alphabet	1.9%
Charter Communications	1.1%
Meta Platforms	1.1%
Amazon	1.0%
Philip Morris International	0.9%
Thermo Fisher Scientific	0.9%
Taiwan Semiconductor	0.8%
Unilever	0.8%
UnitedHealth Group	0.8%
Total	12.1%

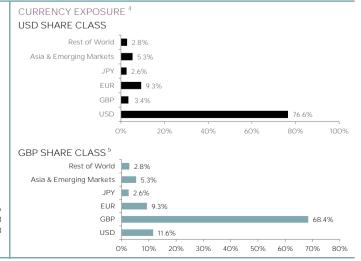
COUNTRY ALLOCATION			
USA	48.8%		
Europe ex-UK	19.5%		
UK	10.1%		
Emerging Markets	11.6%		
Pacific ex-Japan	0.8%		
Japan	5.5%		
Canada	1.3%		
Other	0.3%		
Cash	2.0%		
Total	100.0%		

100.0%

SECTOR ALLOCATION					
Information Technology	17.2%				
Financials	16.9%				
Health Care	13.9%				
Industrials	11.9%				
Consumer Discretionary	9.4%				
Communication Services	8.0%				
Consumer Staples	7.9%				
Materials	5.2%				
Real Estate	2.9%				
Energy	2.6%				
Utilities	2.2%				
Cash	2.0%				
Total	100.0%				

FIXED INCOME COMPONENT ⁴





⁴⁾ Source: Underlying managers, Nedgroup Investments (IOM) Limited. Data point 31 October 2021 Data point for underlying fund information on a look-through basis is one month in arrears.

⁵⁾ For the sterling Hedged share class a 65% hedge to sterling is applied

NEDGROUP INVESTMENTS MULTIFUNDS PLC BALANCED MULTIFUND



November 2021

MARKET COMMENTARY

November looked like it was going to be another positive month for risk assets, but it all changed in the final week with the discovery of the Omicron variant of Covid-19. The significant number of mutations seen in this new variant translated into heightened concern regarding its transmissibility, virulence, and its ability to evade current vaccines than other previous variants. Whilst information regarding these areas of concern was very limited, anecdotal at best, the increased uncertainty put all risk assets under substantial pressure. Essentially, we saw a classic "flight to safety" with falling equity markets resulting in a sharp rally in government bonds.

Global equity markets were overall negative (-1.7%), with emerging market equities (-3.2%) lagging developed markets due to fears over the impact of Omicron on economic activity. In terms of style, growth stocks (-1.1%) outperformed the more value / cyclically (-3.8%) orientated equities. This was also reflected in sector performance with Information Technology stocks the only positive area, as these stocks benefited from more people potentially working from home, whilst more economically exposed Financials and Energy sectors lagged.

Within fixed income markets, concerns over Omicron meant investors moved into "safe haven" government bonds, with the expectation that the new variant would reduce the likelihood of any imminent rate hikes from central banks. Looking at the detail, higher quality global government bonds (+1.1%) and global investment grade credit (+0.2%) generated a positive return over the month, whilst at the risker end of the spectrum global high yield (-1.0%) and emerging market hard currency debt (-1.4%) both declined.

In terms of real assets, property markets generated an equity-like return over the month with the global REITs index down -2.2% over the period. Commodities were down sharply, led mainly by crude oil (-19.1%) with oil demand seen as being under renewed risk due to the emergence of the Omicron variant.

PORTFOLIO COMMENTARY

The end of November saw the Balanced MultiFund close the month down around -2.0% for the US dollar share class whilst the GBP share class fell -0.7% (the difference reflecting the strength of the US dollar over the month). This follows a strong period of growth with the year to date return comfortably ahead of both peer group and longer term cash (+) targets.

The drivers of absolute returns over the month were concentrated within risk assets such as: equities, real assets and alternatives as these were impacted the most by the Omicron variant concerns. Within equities the strongest relative returns (least negative) came from our more defensive holdings such as Fundsmith Equity Fund and Morgan Stanley Global Brands. These positions helped to reduce the overall impact of our exposure to more cyclical / economically sensitive sectors via Dodge & Cox Global Stock Fund and our emerging market equity holding in TT Emerging Markets Equity.

Fixed income positions were mixed on the month. Our overall bias towards short dated high yield corporate bonds was a headwind for absolute and relative performance, as the "flight to safety" caused government bond yields to fall (prices rise) but corporate spreads to widen. This meant the holdings in higher quality investment grade credit and US governments bonds posted the best (most positive) returns during the month.

Elsewhere, there were a wide range of performances within our real asset and alternative strategy space. Within property, BMO Commercial Property was down slightly (circa -1%) reflecting concern about the impact of Omicron on economic activity. Impact Healthcare, however, demonstrated its more defensive qualities by posting a small positive return for the month. Our overall exposure to renewable energy infrastructure was a drag on returns, as the sector was broadly seen as being negatively impacted from reduced electricity demand if the new variant impacted UK economic growth. The more traditional infrastructure holdings, posted mixed results with 3i Infrastructure generating a return of nearly +5% after revealing strong interim results, whilst our indirect exposure via Atlas Global Infrastructure fell around -4% as the re-imposition of international travel restrictions due to Omicron negatively impacted certain airport related holdings. Within our alternative positions it is also worth highlighting the performance

NEDGROUP INVESTMENTS MULTIFUNDS PLC **BALANCED MULTIFUND**



of our two song royalty rights holdings, Hipgnosis Songs and Round Hill Music which were both positive despite the broad market sell-off, proving the diversification benefits of these exposures.

In terms of portfolio activity, we did not make any material strategy changes over the month.

Investment Manager and Distributor

Nedgroup Investments (IOM) Limited (reg no 57917C) the Investment Manager and Distributor of the Fund, is licensed by the Isle of Man Financial Services Authority

Nedgroup Investment Advisors (UK) Limited (reg no 2627187) is authorised and regulated by the Financial Conduct Authority

The Depositary
Citi Depositary Services Ireland DAC 1 North Wall Quay, Dublin 1, Ireland.

Funds are generally medium to long-term investments. The value of your investment may go down as well as up. International investments may be subject to currency fluctuations due to exchange rate movements. Past performance is not necessarily a guide to future performance Nedgroup Investments does not guarantee the performance of your investment and even if forecasts about the expected future performance are included you will carry the investment and market risk, which includes the possibility of losing capital and not getting back the value of the original investment.

Pricing

The Sub-Funds of Nedgroup Investments MultiFunds are valued using the prices of underlying funds prevailing at 11pm Irish time the business day before the price date. Prices are published on the Nedgroup Investments website.

Fees are outlined in the relevant Sub-Fund Supplement available from the Nedgroup

Nedbank Private Wealth

Nedbank Private Wealth is an Authorised Financial Services Provider in South Africa

Nedbank Private Wealth Limited

Exchange rate changes may affect the value of investments. Nedbank Private Wealth is a registered trade name of Nedbank Private Wealth Limited. The parent of Nedbank Private Wealth Limited is Nedbank Group Limited, which is incorporated in South Africa and is regulated by the South African Reserve Bank. The latest audited report and accounts, and details of the credit rating are available at www.nedbankprivatewealth.com. Nedbank Private Wealth Limited is licensed by the Isle of Man Financial Services Authority and is a participant in the Isle of Man Depositors' Compensation Scheme as set out in the Compensation of the lise of Man Depositor's Compensation Scheme as set out in the Compensation of Depositors Regulations 2010. For full details, please see www.compensation Scheme as set out in the Compensation of Depositor Compensation Scheme Depositor Compensation Scheme. Depositor Compensation Scheme. See www.gov.je/dcs for full details of the Scheme and banking Brouse covered. The London branch is authorised by the Prudential Regulation Authority and regulated by the Financial Conduct Authority and the Prudential Regulation Authority. Registration No: 313180. Volve plicible deposite with Nedberg Private World In Timited London branch is a particular and the Prudential Regulation Scheme Regulation No: 313180. Volve plicible deposite with Nedberg Private World In Timited London branch process. 313189. Your eligible deposits with Nedbank Private Wealth Limited, London branch, are protected up to a total of £85,000 by the Financial Services Compensation Scheme, the UK's deposit guarantee scheme. Any deposits you hold above the £85,000 limit are unlikely to be covered. Please ask for further information or visit www.fscs.org.uk. The UAE representative office in Dubai is licensed by the Central Bank of UAE. Licence No: 13/191/2013. Representation in South Africa is through Nedbank Limited. Registered in South Africa with Registration No 1951/000009/06, an authorised financial services and registered credit provider (NCRCP16)

Nedgroup Investments MultiFunds Plc (the Fund) - disclaimer

This is a marketing communication. Please refer to the Prospectus of the UCITS Fund and the

KIID Defore making any final investment decisions.

Nedgroup Investments MultiFunds Plc (the Fund) is authorised and regulated in Ireland by the Central Bank of Ireland. The Fund is authorised as a UCITS pursuant to the European Communities (Undertakings for Collective Investment in Transferable Securities) Regulations 2011 (S.I. No. 352 of 2011) as amended from time-to-time.

This document is not intended for distribution to any person or entity who is a citizen or resident of any country or other jurisdiction where such distribution, publication, or use would be contrary to law or regulation.

The Fund and certain of its Sub-Funds are recognised in accordance with Section 264 of the Financial Services and Markets Act 2000. UK investors should read the Appendix for UK Investors in conjunction with the Fund's Prospectus which are available from the Investment Manager. www.nedgroupinvestments.com

The Fund has been recognised under paragraph 1 of Schedule 4 to the Collective Investment Schemes Act 2008 of the Isle of Man. Isle of Man investors are not protected by statutory compensation arrangements in respect of the Fund.
The Prospectus of the Fund, the Supplements of its Sub-Funds and the KIIDs are available from

the Investment Manager and Distributor or from its website www.nedgroupinvestments.com
The value of shares can fall as well as rise. Investors may not get back the value of their original investment.

This document is of a general nature and intended for information purposes only. Whilst we have taken all reasonable steps to ensure that the information in this document is accurate and current on an ongoing basis, Nedgroup Investments shall accept no responsibility or liability for any inaccuracies, errors or omissions relating to the information and topics covered in this

Changes in exchange rates may have an adverse effect on the value price or income of the product

Nedgroup Investments International contact details

Tel: +44 (0)1624 645150 Tel: 0800 999 160 (toll free from South Africa only)

Fax: +44(0) 1624 670630 Email: helpdesk@nedgroupinvestments.com

Website: www.nedgroupinvestments.com Address: First Floor, St Mary's Court, 20 Hill Street, Douglas, Isle of Man, IM1 1EU British Isles